THE OVERLOOK

Category: Residential Interior \$300,000 - \$500,000

Project Cost: \$370,000

Location: Downtown, San Diego CA

Completed: September 27, 2021

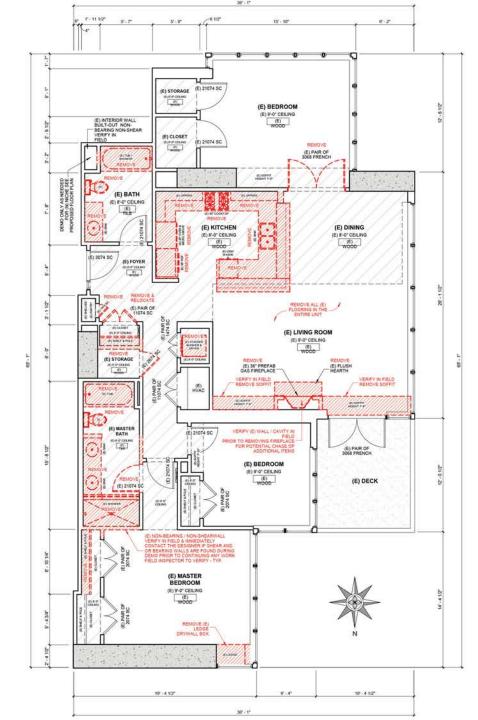




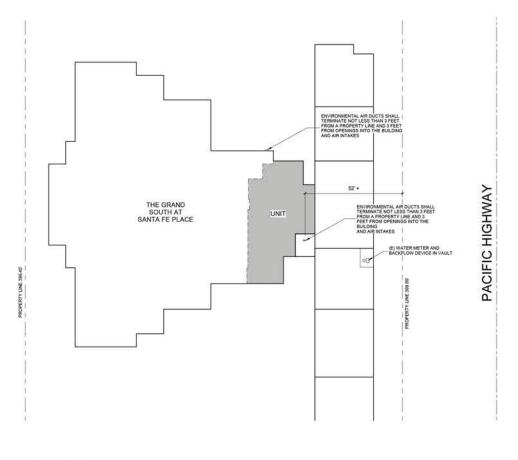
THE STORY

Capturing breathtaking vistas of the Pacific Ocean, this 37th floor unit had been recently purchased by the client. But they felt unhappy with certain aspects of the design itself, which had been built in the early 2000's and did not reflect the client's personality. For example, in the Great Room the Kitchen was u-shaped and constricting. Making it difficult to entertain. The fireplace, seldom used, took up valuable real estate and did not accommodate the client's artwork. Furthermore, the Guest Bath and Primary Bath felt dark, and lacked storage.





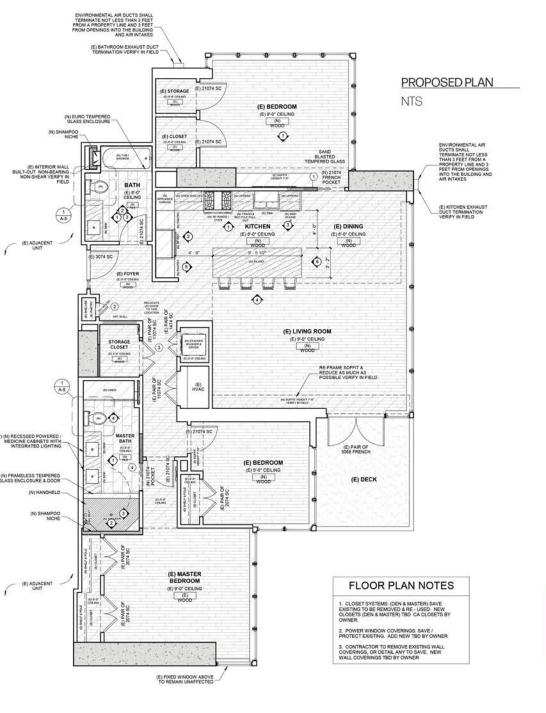
We were presented with the challenge of not being able to move fixtures more than a few inches to a few feet due to how plumbing in concrete structures is set up, with one unit a mirror image to the one above or below, and these sharing a plumbing well in which plumbing can travel from top to bottom.



EXISTING/DEMO PLAN
NTS
(refer to submittall for scaled plans)

AREA PLAN

NTS





One of the solutions we devised in the Kitchen, was reducing a twodoor opening leading to the Den adjacent to the Kitchen down to a single pocket door. Thus, we were able to move the sink approximately two feet from its old location, adding approximately three extra fee of cabinet/ dishwasher space towards the Dining Room, opening up the space for free movement between

the kitchen and entertainment

spaces.





KITCHEN: CONCEPT PLAN & RENDERING

KITCHEN: BEFORE

 U-shape kitchen was constricting, and did not allow for more than one person to comfortably occupy space. Double doors to bedroom beyond.



KITCHEN: AFTER

- Ducal Gold stone, is present throughout the space, from the waterfall edge on either side of the island, the backsplash and hood.
- The double doors are now one single opening. Opening movement throughout entertainment space.



KITCHEN: BEFORE



KITCHEN: AFTER

Dark tone cabinets
 encase a refrigerator/
 pantry wall, extending
 itself out over
 Shinnoki Frozen
 Walnut veneered
 uppers and lowers.
 Flooring throughout
 the space is a
 Monarch Forte Bianco
 French oak.



KITCHEN: BEFORE




KITCHEN: AFTER





GUEST BATH: BEFORE &AFTER

• In the Guest Bath, white tile (Daltile) and better lighting brighten up the space, making it feel larger. Countertops/niche/and accent wall is furnished with Daltile's Calacatta Cielo Marble.



PRIMARY BATH: BEFORE &AFTER

In the Primary Bath the bathtub was removed at the client's request, creating additional storage in its place.



PRIMARY BATH: BEFORE & AFTER

 Lighting encased in recesses make the space feel larger, illuminating both the ceiling and the floor. Robern recessed medicine cabinets float while being illumined with ethereal light, provide an extra level of refinement to the space.



PRIMARY BATH: BEFORE &AFTER

 Flooring by Marazzi, countertops and accent walls by Daltile's Panoramic Calacatta Topaz. Cabinets in White Oak.

MATERIALS:

KITCHEN

- Appliances: Wolf (Dishwasher Miele)
- Cabinetry: Imperial Custom Cabinets in Dark-DE
 Black Bean and Shinnoki (Veneer) in Frozen Walnut
- Sink: Waterstone
- Fixtures: Kohler
- Flooring: Monarch Forte Bianco French Oak
- Countertops/Backsplash/Hood: Ascale Ducal Gold



MATERIALS: GUEST BATH

 Cabinetry: Imperial Custom Cabinets in Metro Pallisandro Blue

Sink: Kohler

Fixture: Kohler

Flooring: Daltile

Countertop/Niche Slab: Daltile Calacatta Cielo Marble

Tile: Trendy Surfaces in 3D Wave White



MATERIALS:

PRIMARY BATH

 Cabinetry: Imperial Custom Cabinets in White Oak Aires

Sinks: Kohler

Fixtures: Kohler

Flooring: Marazzi

Tile: Daltile

Countertops/Splash/Bench/Shower Walls: Daltile
 Panoramic Calacatta Topaz

